



Affluence LIC Fund Fund Report - March 2020

Contents

02

Fund Commentary Fund Performance Return History 03

Return on \$100,000 Portfolio Summary Top 5 Investments 04

Key Statistics Fund Strategy Contact Us

Fund Commentary

The ASX 200 Index plummeted in March, falling a massive 20.7%. The Affluence LIC Fund significantly outperformed, but still fell 8.3%. This was the worst monthly return in the Fund's history, however it was also by far its largest outperformance against the ASX200 Index (our benchmark). Returns since inception for the Fund have averaged 5.8% per annum, including quarterly distributions of 6.0% per annum. The Fund has outperformed the ASX200 Index over all time periods, and these returns have been delivered with significantly lower volatility than the Index.

The final result was actually helped by a recovery in the last few trading days. At one point, the ASX200 Index was down more than 30% for the month, in conditions that could only be described as blind panic. Markets were somewhat comforted towards the end of March by governments around the world announcing unprecedented support packages (financed entirely by new debt) and central banks pledging "to do whatever it takes".

The underlying LIC portfolio performed approximately in line with the index, however this was through a combination of the underlying NTA of the LICs outperforming the index, but the average discount to NTA increasing. The portfolio discount to NTA increased from 20% to an estimated 23.5% during the month. We started March with a higher level of cash than normal, and also a large number of put options as a buffer to

market falls. We estimate that the put options provided a 6% positive contribution, and the cash provided a 3% benefit to the overall return. As the market continued to fall, we progressively sold some of our put options at substantial profits which provided additional cash to reinvest into cheap LICs. During the last two weeks of March we purchased LICs quite aggressively, and ended the month with 9% cash (at one point it was near 25%). We estimate that our buying and selling during the month added a further 2% positive contribution to the overall result.

While we are always disappointed to report a negative return, we are pleased with how the Fund performed during such a difficult month. We believe the Fund is now exceptionally well positioned looking forward.

Australian and global equity markets have bounced back very quickly during the start of April, and we can offer no insight as to whether these gains will be maintained or if the lows are re-tested. What we do know is that overall equity valuations are much lower than they were a month ago, and that the overall portfolio discount to NTA is now the largest it has ever been at more than 23%. As the market has increased over the past week, we have purchased some additional put options to partly protect the portfolio if markets fall again. They won't be as effective as they were in March, however we are starting from a much lower valuation level. If markets are stable or

continue to increase, the put options will be a small drag on performance. We accept this trade-off, given current market volatility.

At the end of March, the Fund held investments in 38 LICs representing 88% of the Fund, 9% in cash and 3% in index put options. If you would like to know more about the investment portfolio, including our top holdings and weightings, visit the Affluence LIC Fund page at https://affluencefunds.com.au/alf/ or the Members area of our website. You must be registered as an Affluence Member to view the portfolio.

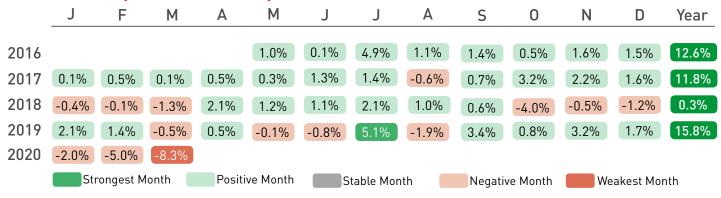
The Fund is open to all investors with a minimum investment amount of \$20,000. The cut-off for applications is the last business day of the month, with units issued effective the first day of the following month.

Fund Performance

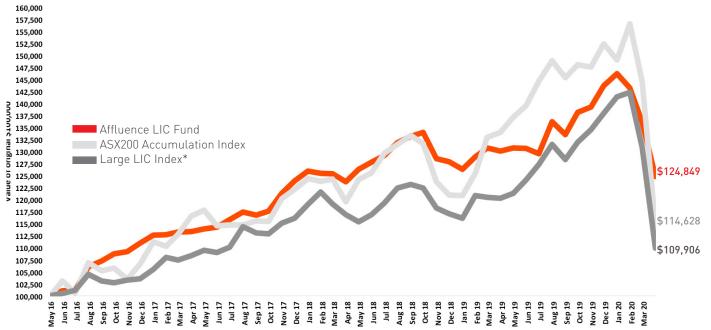
To 31 March 2020	1 Month	1 Year	2 Years	3 Years	Inception	Volatility
Distributions	1.3%	6.0%	6.8%	7.4%	6.0%	
Change in Unit Price (Capital Growth)	(9.6%)	(10.0%)	(6.3%)	(4.1%)	(0.2%)	
Affluence LIC Fund Total Returns	(8.3%)	(4.0%)	0.5%	3.3%	5.8%	7.9%
ASX200 Accumulation Index (AI)	(20.7%)	(14.4%)	(2.1%)	(0.6%)	3.5%	14.8%
Performance compared to ASX200AI	12.4%	10.4%	2.6%	3.9%	2.3%	

Total returns are net of fees and costs (excluding buy-sell spread) using the mid prices and assume the reinvestment of distributions. Returns of more than 1 year are annualised. Inception date is 3 May 2016. Past performance is not indicative of future performance.

Fund Monthly Return History



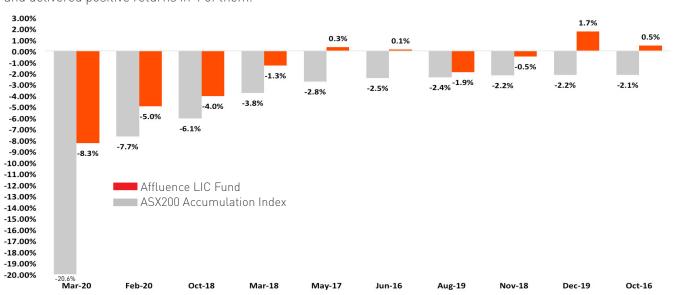
Return on \$100,000 Investment



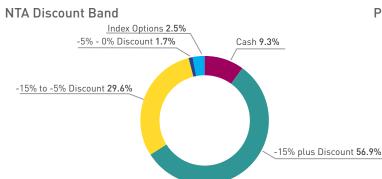
^{*} The Large LIC Index is calculated from the equal weighted returns of the three largest LICs (AFIC, ARG and MLT).

Fund Performance in ASX 200 Worst Months

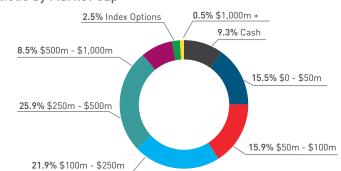
The below shows the 10 largest monthly falls in the ASX200 Accumulation Index since the Fund commenced, and the performance of the Affluence LIC Fund for that month. The Fund has outperformed the Index in all 10 of the worst months, and delivered positive returns in 4 of them.



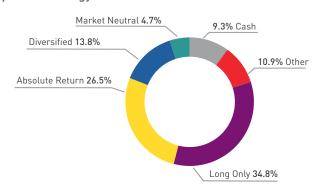
Portfolio Summary



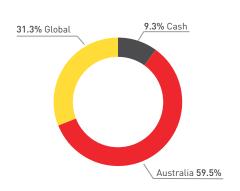
Portfolio by Market Cap



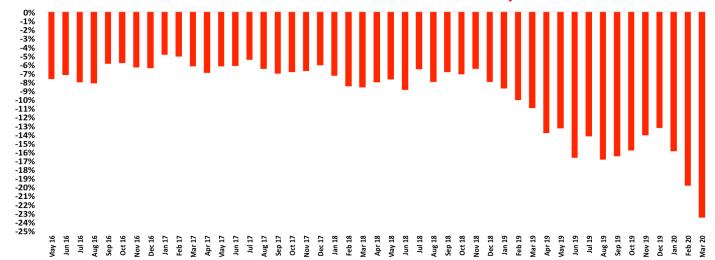
Equities Strategy



Geographic Exposure



Affluence LIC Fund Portfolio - Discount to NTA History



Five Largest Investments

Future Generation Global Fund (FGG)

Future Generation Investment Fund (FGX)

L1 Long Short Fund (LSF)

Blue Sky Alternatives Access Fund (BAF)

Australian Leaders Fund (ALF)

Want to know more about Listed Investment Companies (LICs)?

Download our free guide to LICs by clicking <u>here.</u>

What Makes This Fund Different

Traditional Fund Managers	Affluence - Invest Differently		
Follow The Herd: Traditional managers are too scared to fail, so they don't succeed. Most don't outperform the index.	Actively Pursue Out-performance: From our fee structure alignment to our investment methodology, our strategy targets positive returns and low volatility.		
Restricted Product Selection: Commonly places clients into their own managed funds or choose from a restricted list of 'approved' funds.	Best Of Breed: We will seek the best LICs, and combine them in a way which cushions against market corrections.		
Traditional Asset Classes: Manage large amounts in traditional asset classes (e.g. ASX200 equities), which minimises chances of excess performance.	Unique Strategies: We prefer managers who operate in specialised markets with less funds under management and a competitive advantage.		
High, Fixed Fees: Take fees regardless of performance.	No Fixed Fees: Our fees are 100% performance based.		

Key Statistics

Investment Class	Listed Investment Companies		
Minimum Investment	\$20,000		
Suggested Timeframe	At least 5 years		
Benchmark Returns	ASX200 Accumulation Index		
Fund Value	\$7.8m		
Entry Price	\$0.9927		
Exit Price	\$0.9907		
Annual Distributions	5.70cpu		
Distribution Yield	5.7% p.a.		
Distribution Frequency	Quarterly		
Applications	Monthly		
Withdrawals	Monthly		
Management Fees	Nil		
Performance Fee	12.5% of positive performance		
Buy/Sell Spread	0.10%/0.10%		

Investment Strategy

The Fund provides access to a diversified investment portfolio of ASX Listed Investment Companies as selected by Affluence. We aim to outperform the ASX 200 Accumulation Index over rolling 3 year periods and to deliver these returns with less volatility than the Index.

The Fund aims to invest in LICs that meet one or more of the following criteria; Alpha Generators – LICs that can outperform the market, Discount Capture - LICs trading at an attractive discounts to NTA, or Event Driven special situations such as IPOs, capital raisings and other corporate activities.

Contact Us

If you have an questions, please contact us:

Phone: 1300 233 583

Email: invest@affluencefunds.com.au

Address: Level 5, 320 Adelaide St. Brisbane QLD 4000

Meet The Portfolio Managers



Daryl Wilson

CEO/Portfolio Manager Years in the Industry: 20

Email: daryl.wilson@affluencefunds.com.au

Phone: +61 402 046 883



Greg Lander

Portfolio Manager Years in the Industry: 12 Email: greg.lander@affluencefunds.com.au

Phone: +61 409 645 893

This information has been prepared by Affluence Funds Management Limited ABN 68 604 406 297 AFS licence no. 475940 (Affluence) as general information only in relation to the Affluence LIC Fund (Fund). It does not purport to be complete and it does not take into account your investment objectives, financial situation or needs. Prospective investors should consider those matters and read the Product Disclosure Statement (PDS) offering units in the Fund before making an investment decision. The PDS contains important notices and disclaimers, important information about the offer, as well as investment risks. Any forecast or projected information, including financial, is not guaranteed and there is no guarantee of any distribution, investment return or repayment of capital. This information and the information in the PDS is not a recommendation by Affluence or any of its officers, employees, agents or advisers and potential investors are encouraged to obtain independent expert advice before any investment decision.