

invest@affluencefunds.com.au affluencefunds.com.au 1300 233 583 Level 7, 320 Adelaide St, Brisbane QLD 4000



# Affluence Investment Fund Monthly Fund Report - October 2016

## Contents

02 Fund Commentary Fund Performance Return History

# 03

Return on \$100,000 Portfolio Summary Top 10 Investments

# 04

Key Statistics Fund Strategy Contact Us

#### Fund Commentary

The Affluence Investment Fund decreased by 0.4% in October, well ahead of the ASX 200 Accumulation Index which lost 2.1%, however behind our inflation plus 5% target. While we never like a loss, we nevertheless take some comfort that during these negative months the Fund's performance is usually substantially better than the general market.

It was a mixed month for our underlying managers. Of the Fund's 25 unlisted investments, 9 provided positive returns. The Wentworth Williamson Fund was our best performer this month, increasing by 2.8% in a very difficult market. Other strong performers were the Lanyon Australian Value Fund and the Affluence LIC Fund. The largest detractors this month were our long/ short funds and gold/commodities funds.

During October we didn't invest into any new funds, however we added to some of our existing investments. These included the Phoenix Opportunities Fund, Wentworth Williamson Fund, Ellerston Australian Market Neutral Fund and the Alexander Credit Opportunities Fund. One of the areas we continually work on in the Fund portfolio is to make sure we have access to a diversified mix of investment styles through the managers we invest with. It's always tempting to follow the herd and push money to those funds that had the biggest gains last year, but that rarely works well.

For example, many of the Funds we compete with have a lot of long/ short managers in their portfolios. This style worked very well in 2015 but these types of Funds have significantly underperformed so far this year. Our long-short managers are generally no more than 10-15% of the Fund portfolio. While we have a lot of confidence in their ability, we recognise that different styles outperform at different times and even the best managers go through lean periods.

The largest style allocation in our portfolio right now is to value managers, who have struggled a little over the past 2 years. We think the next 1-2 years may well be their time to shine.

At the end of October, the Affluence Fund held investments in 24 unlisted funds representing 59% of the total portfolio. The Affluence LIC Fund accounted for 20% of the total portfolio, and provided exposure to 21 LIC's. We held investments in 5 other listed entities which represented 6% of the total portfolio, with the remaining 15% held in cash.

If you'd like further details of the Affluence Fund portfolio at any time, just email us and we'll provide it to you.

If you would like to invest with us and get access to over 30 of Australia's best fund managers, we encourage you to utilise our online application facility. Just follow the link on our website. If you'd like to add to your existing investment, you can either complete the one-page form available on our website, or use the online facility. A reminder, the cut-off for this month's investment intake is November 25th.

If you know anyone that may be interested in the Fund, feel free to let them know.

#### Fund Performance

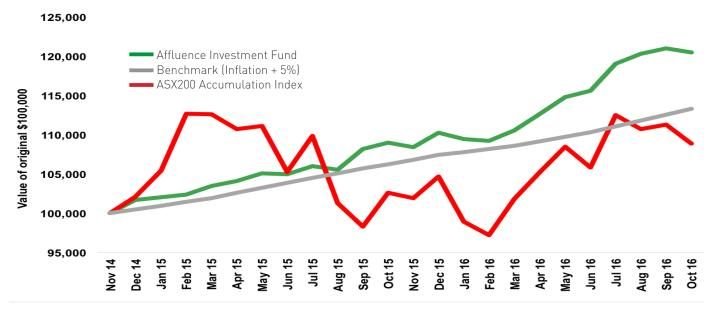
To 31 October 2016	1 Month	3 Months	6 Months	1 Year	Inception	Volatility
Affluence Investment Fund	(0.4%)	1.2%	7.0%	10.6%	10.2%	3.4%
Benchmark - Inflation + 5%	0.7%	2.0%	3.8%	6.6%	6.7%	N/A
Outperformance against Benchmark	(1.1%)	(0.8%)	3.2%	4.0%	3.5%	N/A
ASX200 Accumulation Index (AI)	(2.1%)	(3.2%)	3.5%	6.1%	4.5%	13.5%
Outperformance against ASX200AI	1.7%	4.4%	3.5%	4.5%	5.7%	N/A

Total returns are net of fees and costs (excluding buy-sell spread) using the mid prices and assume the reinvestment of distributions. Returns of more than one year are annualised. Inception date is 28 November 2014.

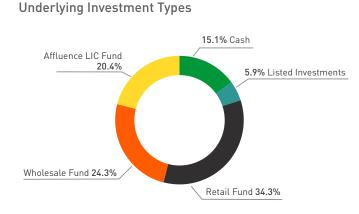
#### Fund Monthly Return History

				···· ,								
	J	F	М	А	М	J	J	А	S	0	Ν	D
2014												1.7%
2015	0.3%	0.4%	1.1%	0.6%	0.9%	-0.1%	1.0%	-0.5%	2.5%	0.7%	-0.6%	1.7%
2016	-0.7%	-0.2%	1.2%	1.9%	1.9%	0.7%	3.0%	1.1%	0.6%	-0.4%		
Strongest Month Positive Month Stable Month Negative Month Weakest Month												

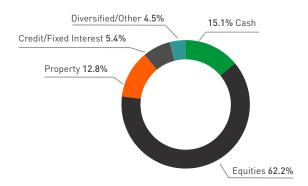
#### Return on \$100,000 Investment



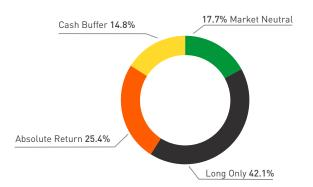
#### Portfolio Summary



Asset Class



Equities Strategies



Geographic Exposure



#### Top 10 Largest Investments

Cash	Alexander Credit Opportunities Fund
Affluence LIC Fund	Ellerston Australian Market Neutral Fund
Cromwell Direct Property Fund	LHC Capital Australia High Conviction Fund
Phoenix Opportunities Fund	KIS Asia Long Short Fund
Wentworth Williamson Fund	Auscap Long Short Australian Equities Fund

### What Makes This Fund Different

Traditional Fund Managers	Affluence - Invest Differently				
<b>Follow The Herd:</b> Traditional managers are too scared to fail, so they don't succeed. Most don't outperform the index.	Actively Pursue Out-performance: From our fee struct alignment to our investment methodology, our strated targets positive returns and low volatility.				
<b>Restricted Product Selection:</b> Commonly places clients into their own managed funds or choose from a restricted list of 'approved' funds.	<b>Best Of Breed:</b> We will seek the best fund managers, combine them in a way which cushions against marke corrections.				
<b>Traditional Asset Classes:</b> Manage large amounts in traditional asset classes (e.g. ASX200 equities), which minimises chances of excess performance.	<b>Unique Strategies:</b> We prefer managers who operate specialised markets with less funds under manageme and a competitive advantage.				

High, Fixed Fees: Take fees regardless of performance.

#### **Key Statistics**

Investment Class	Diversified
Minimum Investment	\$20,000
Suggested Timeframe	At least 5 years
Benchmark Returns	Inflation + 5%
Entry Price	\$1.0678
Exit Price	\$1.0604
Annual Distributions	5.25 cpu
Distribution Yield	4.9% p.a.
Distribution Frequency	Monthly
Applications	Monthly
Withdrawals	Monthly
Management Fees	Nil
Performance Fee	12.5% of positive performance
Buy/Sell Spread	0.35%/0.35%

### Contact Us

If you have any questions, please do not hesitate to contact us: 1300 AFFLUENCE (1300 233 583) Phone:

Email: invest@affluencefunds.com.au icture egy

and cet

e in nent

No Fixed Fees: Our fees are 100% performance based.

#### Investment Strategy

We believe that exposure to quality investments across multiple asset classes, managers, geographies and strategies should be an essential part of any well diversified portfolio.

The Fund provides access to a diversified investment portfolio of the best fund managers as selected by Affluence. We aim to provide a distribution yield of approximately 5% pa paid monthly and a total annualised return of at least inflation plus 5% over rolling 3 year periods. We aim to deliver these returns with less volatility than the stock market.

### The Investment Team



#### **Daryl Wilson**

CEO / Portfolio Manager darvl.wilson@affluencefunds.com.au 0402 046 883



## **Greg Lander**

Portfolio Manager greg.lander@affluencefunds.com.au 0409 645 893

#### Kane Doyle

Investment Associate kane.doyle@affluencefunds.com.au 0422 013 860

The information in this report has been prepared by Affluence Funds Management Pty Ltd ABN 68 604 406 297 AFS licence no. 475940 (Affluence) as general information only in relation to the Affluence Fund (Fund). It does not purport to be complete and it does not take into account your investment objectives, financial situation or needs. Prospective investors should consider those matters and read the information memorandum (IM) offering units in the Fund before making an investment decision. Offers to invest in the Fund will only be available to persons who qualify as Eligible Investors as defined in the IM. Affluence will not issue units in the Fund to a person unless it is satisfied the person is an Eligible Investor. The IM contains important notices and disclaimers, important information about the offer, as well as investment risks. Any forecast or projected information, including financial, is not guaranteed and there is no guarantee of any investment return or repayment of capital. The information in this communication and in the IM is not a recommendation by Affluence or any of its officers, employees, agents or advisers and potential investors are encouraged to obtain independent expert advice before any investment decision. This communication may contain statements, opinions, projections, forecasts and other material (forward looking statements), based on various assumptions. Those assumptions may or may not prove to be correct. None of Affluence, its respective officers, employees, agents, advisers or any other person named in this communication makes any representation as to the accuracy or likelihood of fulfilment of the forward looking statements or any of the assumptions upon which they are based.