# Affluence LIC Fund

Fund Report & Overview - October 2022

#### **Fund Features**

<b>Ø</b>	Fund has outperformed ASX 200 Index
	Quarterly Distributions
<b>Ø</b>	Performance Fee only
<b>Ø</b>	Unique Discount Capture Strategy

#### **Key Statistics**

Investment Class	LIC's				
Minimum Investment	\$20,000				
Suggested Timeframe	At least 5 years				
Target Returns	ASX 200 Index				
Fund Size	\$20.3m				
Annual Distributions	7.00 cpu				
Distribution Yield	5.7% p.a.				
Distribution Frequency	Quarterly				
Applications	Monthly				
Withdrawals	Monthly				
Management Fees	Nil				
Performance Fee	12.5% of positive performance				
Entry/Exit Price	\$1.2388 / \$1.2364				
Buy/Sell Spread	0.10% / 0.10%				

### **Investment Objective**

The Fund aims to outperform the ASX 200 Accumulation Index over rolling 3 year periods and to deliver these returns with less volatility than the Index.

## **Investment Strategy**

The Fund aims to invest in 20-35 LICs that meet one or more of the following criteria; Alpha Generators – LICs that can outperform the market, Discount Capture – LICs trading at an attractive discounts to NTA, or Event Driven – special situations such as IPOs, capital raisings and other corporate activities.

# Why Use The Fund?

#### Portfolio Use

The Fund is designed to be used as part of an investment portfolio for those investors seeking **Capital Growth** and **Income Distributions** with a longer investment timeframe, at least a **High** risk/return profile and needing access to capital **Monthly** or less often.

#### Access to Differentiated Strategy

The Fund provides access to a unique investment strategy that may compliment investors portfolios.

# Performance Since Inception (May 2016)

Total Returns

11.5%
per annum

Distributions
8.2%
per annum

#### **Fund Performance**

To 31 October 2022	3 Months	1 Year	3 Years	5 Years	Inception	Volatility
Distributions	1.4%	10.4%	10.5%	9.1%	8.2%	
Change in Unit Price (Capital Growth)	(1.3%)	(13.1%)	2.9%	1.8%	3.3%	
Affluence LIC Fund Total Returns	0.1%	(2.7%)	13.4%	10.9%	11.5%	9.2%
ASX200 Accumulation Index (AI)	0.7%	(2.0%)	4.8%	7.2%	8.5%	14.6%
Performance compared to ASX200AI	(0.6%)	(0.7%)	8.6%	3.7%	3.0%	

### **Fund Commentary**

The Affluence LIC Fund increased by 1.5% in October, trailing the ASX 200 Index which increased by 6.0%. Since the Fund commenced over six years ago, returns have averaged 11.5% per annum, including quarterly distributions of 8.2% per annum. The Fund has outperformed the ASX200 Index over most time periods, with significantly lower volatility.

Global and Australian markets bounced back in October. There did not appear to be any fundamental reason for the increases, and it may well turn out to be a bear market rally before investors turn cautious again. Markets continued to rise in early November, and we have maintained our above average cash levels and started to increase our index hedging again. Central banks increased interest rates in Australia, the USA and England in November, and in our opinion markets continue to underestimate the potential impact on 2023 earnings.

The major positive contributors in October included Tribeca Global Natural Resources (TGF), Thorney Opportunities (TOP) and NGE Capital (NGE). The largest detractors included Ellerston Asian Investments (EAI) and our index hedges.

During October the takeover of the Absolute Equity Performance Fund (AEG) by WAM Leaders (WLE) was completed, and we received shares in WLE which we subsequently sold down. We continued to add to our debt LIT positions we discussed in last months report, and at the end of October these positions accounted for 12% of the portfolio.

At the end of October, the Fund held 28 LICs representing 78% of the Fund, 3% in portfolio hedges and 19% in cash. The average NTA discount for the LIC portfolio at the end of the month was approximately 19%, compared to the 18.2% discount at the end of September.

We have reopened the Affluence LIC Fund to new investors. Applications are accepted monthly, and the minimum initial investment amount is \$20,000. The cutoff for applications is the last business day of the month, with units issued effective the first day of the following month. Click the "Invest Now" button on our website to apply online or download application forms.

# Want to know more about Listed Investment Companies (LICs)?

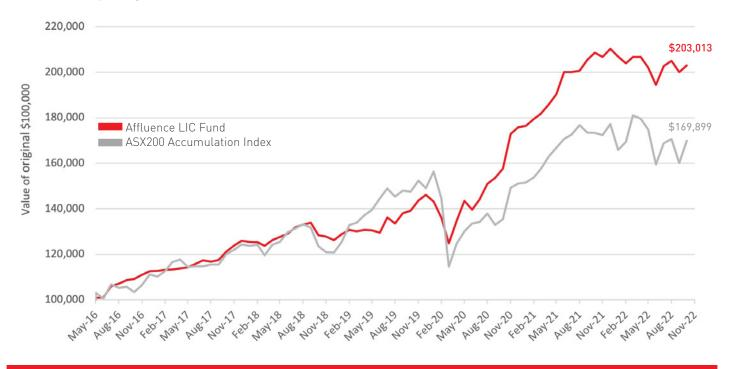
Download our free guide to LICs by clicking on the button below.

#### DOWNLOAD OUR FREE GUIDE

# **Fund Monthly Return History**

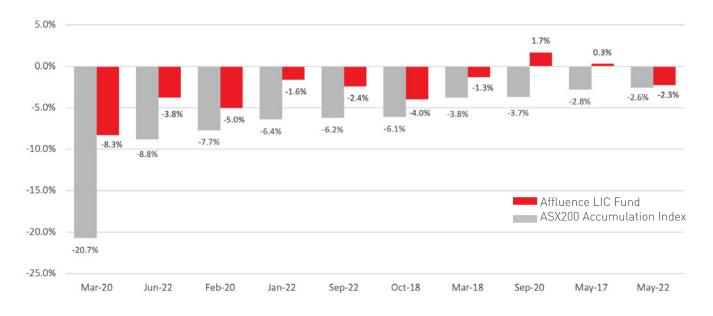
	J	F	М	Α	М	J	J	Α	S	0	N	D	Year
2016					1.0%	0.1%	4.9%	1.1%	1.4%	0.5%	1.6%	1.5%	12.6%
2017	0.1%	0.5%	0.1%	0.5%	0.3%	1.3%	1.4%	-0.6%	0.7%	3.2%	2.2%	1.6%	11.8%
2018	-0.4%	-0.1%	-1.3%	2.1%	1.2%	1.1%	2.1%	1.0%	0.6%	-4.0%	-0.5%	-1.2%	0.3%
2019	2.1%	1.4%	-0.5%	0.5%	-0.1%	-0.8%	5.1%	-1.9%	3.4%	0.8%	3.2%	1.7%	15.8%
2020	-2.0%	-5.0%	-8.3%	7.9%	6.6%	-2.7%	3.2%	4.8%	1.7%	2.7%	9.7%	1.7%	20.2%
2021	0.4%	1.7%	1.3%	2.3%	2.4%	5.1%	0.0%	0.3%	2.4%	1.5%	-0.9%	1.7%	19.6%
2022	-1.6%	-1.4%	1.4%	0.0%	-2.3%	-3.8%	4.3%	1.1%	-2.4%	1.5%			-3.4%
	Str	rongest M	1onth	Positi	ve Month	S	table Mon	th	Negativ	ve Month	We	akest Mo	nth

# Return on \$100,000 Investment



# Fund Performance in Falling Markets

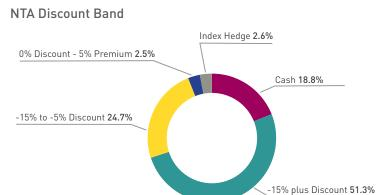
The graph below shows the 10 largest monthly falls in the ASX200 Accumulation Index since the Fund commenced, and the performance of the Fund for that same month. The Fund has outperformed the Index in all 10 of the worst months.



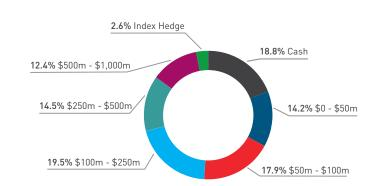
# **Five Largest Investments**

Thorney Opportunities Limited (TOP)
Ellerston Asian Investments (EAI)
Platinum Capital (PMC)
Tribeca Natural Resources (TGF)
Sandon Capital Investments (SNC)

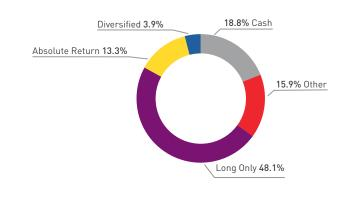
# **Portfolio Summary**



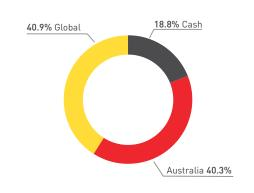
#### Portfolio by Market Cap



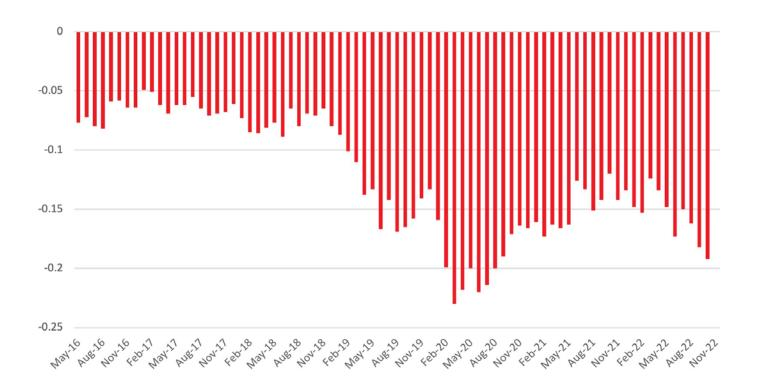
#### **Equities Strategy**



#### Geographic Exposure



# Affluence LIC Fund Portfolio - Discount to NTA History



#### Is the Fund right for you?

The Affluence LIC Fund is one of the only funds in Australia that focuses on investing in LICs. Despite the large size of the LIC sector, there is relatively limited attention from institutional researchers and professional investment managers. This can provide more opportunities for mispricing than in other areas of the stock market. In addition, some quality investment managers can only be accessed through LICs.

Through LICs, the Fund provides access to Australian and global equities as well as some exposure to other asset classes. These LICs use a broad range of investment styles and investment strategies.

#### Does it suit your portfolio?

The Fund is designed to be used as part of an investment portfolio for those investors seeking Capital Growth and Income Distributions with a longer investment timeframe, at least a High risk/return profile and needing access to capital Monthly or less often.

The Fund has outperformed its benchmark (ASX200 Index) with lower volatility since inception, and has historically outperformed when markets fall significantly.

As will all investments, the Fund is subject to risks. The value of an investment will go up and down over time, the Fund's returns will vary, future returns may differ from past returns, and returns are not guaranteed. This means that there is always the chance that you could lose money on an investment in the Fund.

#### Why invest with Affluence?

We pride ourselves on the quality of our products and alignment with investors.

We were the first investors in each of our funds. A significant proportion of our own and extended families wealth is invested in Affluence funds.

We charge no fixed management fee for any of our funds. Instead, we charge a performance fee of 12.5% of positive returns. This encourages us to focus on generating strong returns, while managing risk and limiting losses. If our investors do well, we will do well.

We believe managing less money than average provides us with significant advantages. So we don't aim to be the biggest manager. We do aim to be one of the best. We are proud of our performance record to date.

## Porfolio Managers



**Daryl Wilson** 

CEO/Portfolio Manager

Email: daryl.wilson @affluence funds.com. au

Phone: +61 402 046 883 Office: 1300 233 583



**Greg Lander** 

Portfolio Manager

Email: greg.lander@affluencefunds.com.au

Phone: +61 409 645 893 Office: 1300 233 583

The Affluence LIC Fund is available to all Australian and New Zealand resident investors. If you have any questions about Affluence, the Fund or our investment team, please get in touch. invest@affluencefunds.com.au affluencefunds.com.au 1300 233 583 Level 22, 127 Creek Street, Brisbane QLD 4000

- 1. This information has been prepared by Affluence Funds Management Limited ABN 68 604 406 297 AFS licence no. 475940 (Affluence) as general information only in relation to the Affluence LIC Fund (Fund). It does not purport to be complete, and it does not take into account your investment objectives, financial situation or needs. Prospective investors should consider those matters and read the Product Disclosure Statement (PDS) and the Target Market Determination (TMD) for the Fund before making an investment decision. The PDS contains important notices and disclaimers, important information about the offer, as well as investment risks. There is no guarantee of any distribution, forecast, investment return or repayment of capital. This information and the information in the PDS is not a recommendation by Affluence or any of its officers, employees, agents or advisers. Potential investors are encouraged to obtain independent expert advice before any investment decision.
- 2. Performance data for the Fund is expressed net of fees and costs (excluding the buy-sell spread). Performance calculations assume the reinvestment of distributions. Returns for periods of more than 1 year are annualised. Past performance is not indicative of future performance. The inception date of the Fund is 1 May 2016.
- 3. The Fund aims to pay distributions of approximately 5% pa paid quarterly. Distributions are not guaranteed and may be paid above or below this amount.